
Finances In A Placement Supervised Agricultural Experience (SAE)

Financial Transactions for Placement Project Types



Resources For A Placement SAE

described as a job-like experience, which may involve a paycheck.









The key is your investment of time in an environment that can be







Step 1: Prepare An SAE Plan

A Business Plan is a common business tool used by managers to evaluate the success of their business, which is related to employee evaluations and their contribution to the business.

Your SAE Plan Should Include:

- 1. A short summary of the project, area of interest, planned starting/ending dates,
- 2. Details of your compensation such as rate of pay and or your hours
- 3. Who will supervise your project?



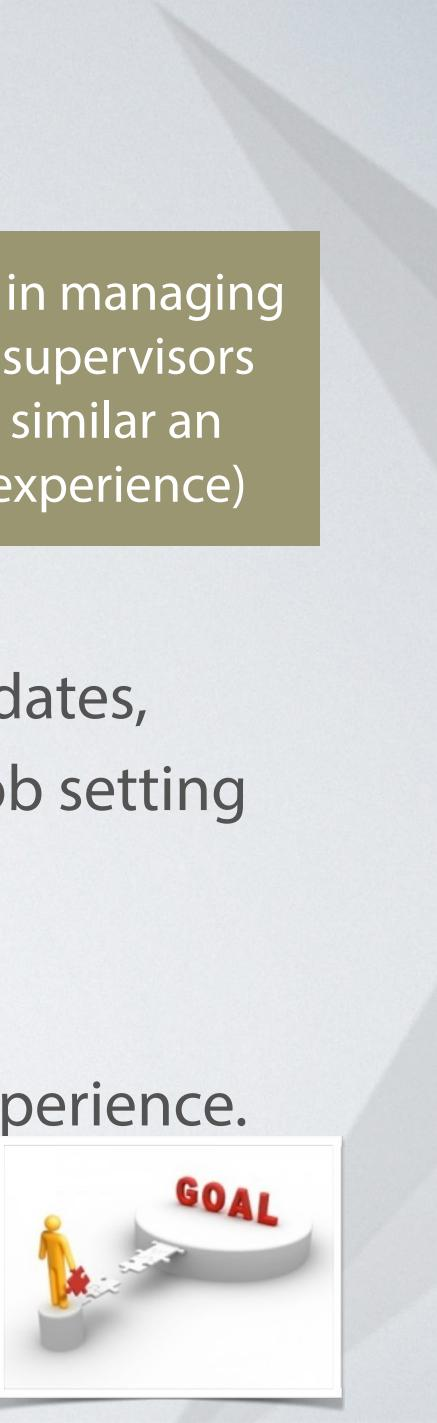




An SAE Plan assists you in managing your project and is used by supervisors to evaluate your progress, similar an employee evaluation (Job experience)

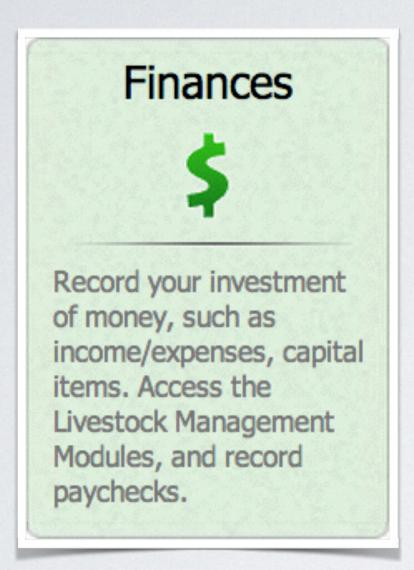
invested time and other general information about your experience in a job setting

4. How will you measure your results? Potentially what you learned in this experience.



Step 2: Document Your Experience

Documenting your Placement SAE in your AET record book involves:



B. Recording your paycheck:

 Periodic paychecks for your investment of time







Documenting Your Finances - A Paycheck

you will record the following:

1. Weekly or other measure of time called a "paycheck", where you record:

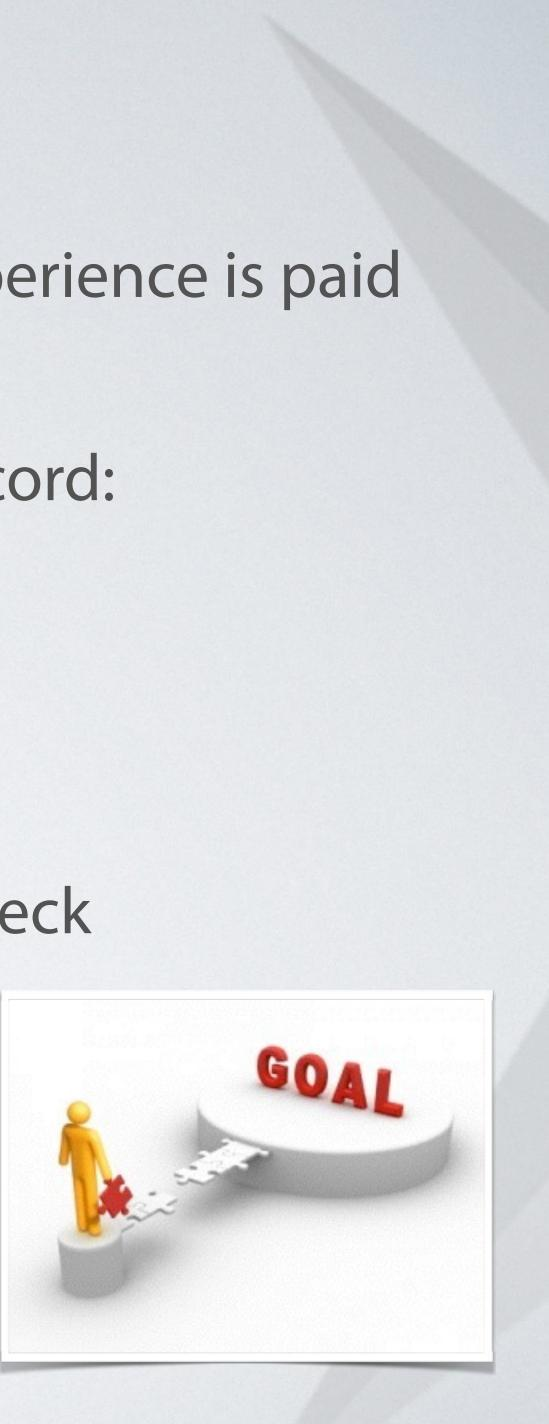
- A. Gross wages (Example \$500 gross pay)
- B. Work related expenses or paycheck deductions (Not taxes)
- C. Hours related to gross wages (Example 50 hrs)
- D. Description of your work or activities related to your paycheck





- NOT ALL Placement SAEs require financial transactions, but if your experience is paid






Step 3: Reflect On Your Work Experience

Your efforts could include:

- improve upon
- •
- experience can develop a new project...and potentially higher pay





Meeting with your employer to review your efforts and areas you can potentially

Meeting with your teacher to review their grading of your SAE records and your plan · Reviewing your experience and seeking to gain more responsibilities or how this

